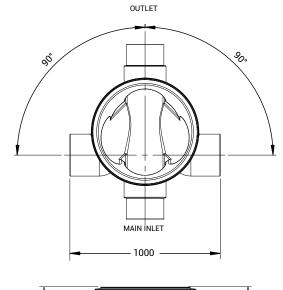
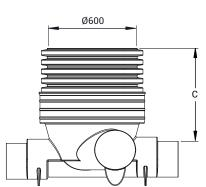
## BASE ONLY 650 1160





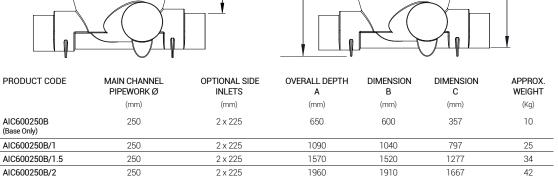
250

AIC600250B

AIC600250B/2

AIC600250B/2.4

(Base Only) AIC600250B/1



2350

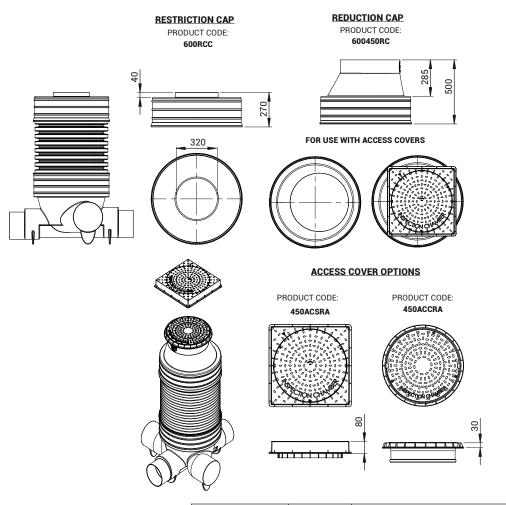
2 x 225

## **RESTRICTION CAPS & DEBRIS COVERS**

NEW DESIGN & CONSTRUCTION GUIDANCE (DCG), HAS NOW EFFECTIVELY SUPERCEDED SfA7 (SEWERS FOR ADOPTION 7).

DCG STATES THAT ACCESS MUST BE RESTRICTED TO A MAXIMUM OF 350MM, ON ANY TYPE D OR E INSPECTION CHAMBER, DEEPER THAN 1000MM FROM COVER LEVEL TO SOFFIT OF PIPE.

OUR 600RCC - RESTRICTION CAP IS DESIGNED TO FIT OVER THE ACCESS SHAFT AND PROVIDE A Ø320MM ACCESS. ALTERNATIVELY CHAMBERS CAN BE SUPPLIED WITH OUR REDUCTION CAP - 600450RC, AS DETAILED BELOW. THIS ACCOMODATES EITHER OF THE TWO ACCESS COVERS - SQUARE SECTION 450ACSRA OR CIRCULAR 450ACCRA. BOTH HAVE THE REQUIRED RESTRICTED ACCESS TO Ø350MM AND THE LOADINGS ON BOTH COVERS IS A15 RATED.



## **PROPRIETARY & CONFIDENTIAL**

50

2057

2300

THE INFORMATION CONTAINED IN THIS DRAWING IS THE SOLE PROPERTY OF TURTLE ENVIRO DRAINNOVATION ANY REPRODUCTION IN PART OR AS A WHOLE WITHOUT THE WRITTEN PERMISSION OF TURTLE ENVIRO IS PROHIBITED.





APPROVED DATE

05/07/2021

	DRAWN BY A.T DRAWN DATE 05/07/2021	CONTRACT
	-	PRODUCT DESCRIPTION
	=	ORANGE RANGE - 600 SERIES
- S	APPROVED BY D.A	PRODUCT/CODE AIC600250B

SCALE:

SHEET/SIZE A3

REV: